

SERIES AZ 1100

ABSOLUTE REGULATOR

Low flow — sub-atmospheric pressure



- Single stage
- SS 316L construction
- 10 μin. surface finish (25 μin. optional)
- Only one nonmetallic seal (PCTFE) in the process stream
- Cleaned, assembled and packaged for high purity semiconductor applications
- Flow rate to 500 sccm
- Vacuum to 300 psig (21 bar) inlet, 100 torr to 10 psig (.7 bar) outlet
- Knob LOTO (refer to AP KL data sheet)
- Installation and operating instructions available at www.aptech-online.com in the Tech Briefs section

Operating Parameters

Source pressure	vacuum to 300 psig (21 bar)
Delivery pressure AZ 1101	100 mm Hg absolute to 10 psig
Proof pressure	150% of operating pressures
Burst pressure	300% of operating pressures

Other Parameters

Inlet/outlet connectors	1/4 or 3/8 inch face seal or tube weld
Flow coefficient (Cv)	0.05
Internal volume	0.49 in ³ (8 cm ³)
Operating temperature	-40° to +160°F (-40° to +71°C)*
Surface finish	10 μin. (0.25 μm) Ra avg. standard
	25 μin. (0.62 μm) Ra avg. optional
Inboard leakage	2 x 10-10 sccs
Outboard leakage	2 x 10 ⁻⁹ sccs He
Leakage across seat	4 x 10-8 sccs He
Installation	surface or panel (optional)

^{*}VS option 14° to 194°F (-10° to + 90°C).

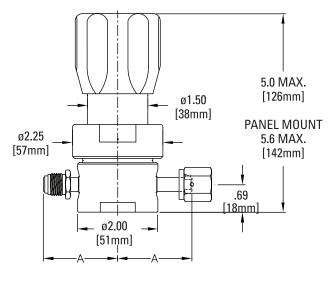
Materials

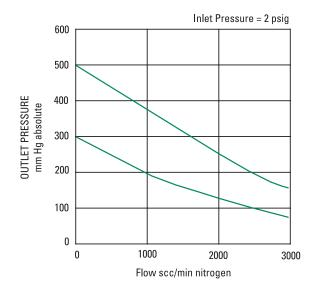
	Series AZ 1100 S	Series AZ 1100 SHP
Wetted Parts		
Body, nozzle	SS 316L**	SS 316L**
Poppet, diaphragm	SS 316L	Ni-Cr-Mo alloy / UNS N06022
Finish	electropolished and passivated	electropolished and passivated
Seat	PCTFE	PCTFE

All specifications subject to change without notice.

^{**}Please refer to product note PN 414 regarding single melt 316L SS material.

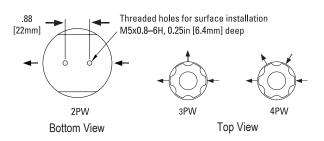
ULTRACLEAN TECHNOLOGY BACKED BY SERVICE AND SUPPORT





All dimensions in inches. Metric dimensions (mm) are for reference only.

Face Seal	Α		
race Seal	in	mm	
1/4"	1.85 ±.01	47	
3/8"	2.35 ±.02	60	



CAUTION: Product selection is the sole responsibility of the user, regardless of any recommendations or suggestions made by the factory. The user shall make selections based upon their own analysis and testing with regard to function, material compatibility and product ratings. Proper installation, operation and maintenance are also required to assure safe, trouble free performance.

Sample Order Number	AZ 1101SQ 4PW FV4 FV4 V3 V3		
AZ 1101 Series	AZ 1101 = 100 mm Hg – 10 psig	FV4 FV4 Connections Inlet / Outlet	
S Material	S = Stainless steel (SS) SHP = SS/Ni-Cr-Mo alloy poppet and diaphragm	V3 V3 Gauges*	
Q Surface Finish Options	Q = 25 μin. Ra avg.	Source / Delivery	
4PW Ports	2PW = 2 ports butt weld 3PW = 3 ports butt weld 4PW = 4 ports butt weld	Options	
AP Tech has product options and variations which are not documented in data sheets. If you have a model number that is not defined by the ordering information, please consult the factory or your local representative.			

FV4 FV4	Connections Inlet / Outlet	MV4 FV6	= 1/4 inch face seal female = 1/4 inch face seal male = 3/8 inch face seal female = 3/8 inch face seal male Tube weld stub available.
V3 V3	Gauges* Source / Delivery	V3 :	 No gauge 30-0-30 psig/bar 30-0-60 psig/bar * Standard gauge ports are 1/4 inch face seal male (1/4 inch female available).
	Options		= Panel installation** = Knob LOTO (refer to AP KL data sheet) ** Panel hole 1.56" diameter.