

SERIES AK 12PA TIED DIAPHRAGM REGULATOR PNEUMATIC ACTUATION

- Actuator 'fail safe' normally closed (NC)
- Vacuum to 1,700 psig (117 bar) inlet,
 150 psig (10 bar) outlet
 (optional inlet 3,000 psig (207 bar))
- Flow capacity*1 to 1,000 slpm (HF option)
- Stainless Steel or Brass construction
- Poppet attached to diaphragm (tied diaphragm) improves positive shut off across the seat
- 100 psig outlet achieved with 80 psig control pressure or less
- Actuation control pressure isolated from process gas
- Cleaned for O2 service
- Field repairable
- Diffusion resistant Stainless Steel diaphragm
- Installation and operating instructions available at <u>www.aptech-online.com</u>



ENGINEERING DATA

Operating Parameters

Source pressure vacuum to 1,700 psig (117 bar)

AK 12PA HR vacuum to 3,000 psig (207 bar)**

Delivery pressure 7 to 150 psig (0.5 to 10 bar)
Proof pressure 150% of operating pressures
Burst pressure 300% of operating pressures
Control pressure 150 psig (10 bar) maximum

Other Parameters

Inlet /outlet ports

Control pressure port
Bonnet vent port
Flow coefficient, Cv

Internal volume
Operating temperature

Leak rate

Supply pressure effect

1/4", 3/8" and 1/2" NPT and

compression (optional porting available)

1/8 inch NPT 1/8 inch NPT 0.9 (HF option 1.1)** 1.32 in³ (21.6 cm³)

-40° to +160°F (-40° to +71°C)***

1 x 10⁻⁹ sccs

PCTFF

3.5 psig per 100 psig source pressure change (HF 4.2 psig per 100 psig)

MATERIALS OF CONSTRUCTION

Body Poppet Diaphragm

Seat

brass SS 316 Ni-Cr-Mo alloy / UNS N06022 PCTFE (Polyimide opt.)

AK 12PAB

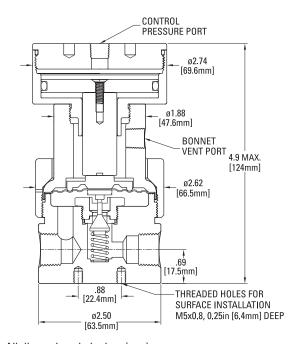
AK 12PAS SS 316L SS 316 Ni-Cr-Mo alloy / UNS N06022 PCTFE (Polyimide opt.) AK 12PASH SS 316L Ni-Cr-Mo alloy / UNS N06022 Ni-Cr-Mo alloy / UNS N06022

^{*}Flow rating based upon N2 @ 100 psig inlet, varying gas type and, or inlet/outlet pressures will effect rating.

^{**}HR and HF option may not achieve rated outlet pressure at all inlet pressures.

^{***}VS option 14° to 194°F (-10° to + 90°C).

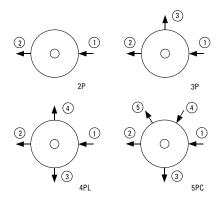
All specifications subject to change without notice.



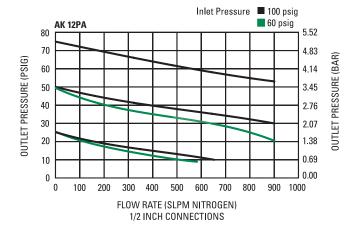
All dimensions in inches (mm).

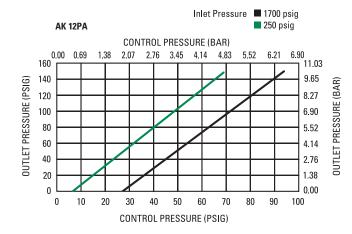
Metric dimensions are for reference only.

Porting Configurations



NOTE: Brass only available with 4PC or 5PC porting. Ports, other than 1 & 2, are only available 1/4 inch NPT.





CAUTION: Product selection is the sole responsibility of the user, regardless of any recommendations or suggestions made by the factory.

The user shall make selections based upon their own analysis and testing with regard to function, material compatibility and product ratings.

Proper installation, operation and maintenance are also required to assure safe, trouble free performance.

ORDERING INFORMATION					
AK 12PA	S	4PL	6 6	0 V3	
Series	Material	Ports	1 2	3 4 5	Options
			Ports	Ports (Gauge/Accessory)	
AK 12PA = 7-150 psig (.5 to 10 bar)		2P = 2 Ports	4 = 1/4 inch NPT	0 = No gauge or	VS = Polyimide seat
		3P = 3 Ports	6 = 3/8 inch NPT	device installed	*HF = High flow
		4PL = 4 Ports	8 = 1/2 inch NPT	V3 = 30-0-30 psig/bar	*HR = High inlet pressure
S = Stainless steel (SS)		5PC = 5 Ports	4T = 1/4 inch comp	1 = 30-0-100 psig/bar	
SH = SS with Ni-Cr-Mo alloy internals			6T = 3/8 inch comp	2 = 0-200 psig/bar	
B = Brass			8T = 1/2 inch comp	10 = 0-1000 psig/bar	
				40 = 0-4000 psig/bar	

NOTE: Designators required for all ports, but "0" not required if there isn't a port. A 2P has designators only for ①&② ports, as example AK 12PA S 2P 44 not AK 12PA S 2P 44 000. *HF and HR options are only available separately. These options may not be combined. Full outlet pressure rating may not be achieved at all inlet pressures.